

TRUCK-MOUNTED CRANES



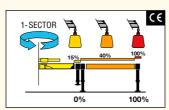


ACCESSORIES

- · Outriggers with hydraulic extension
- · Supplementary elements activations
- Winch
- Manual extensions
- · Pivoting stabilizer legs
- · Extra extensible stabilizers

CRANE CONTROL SYSTEM







- · N. 2 step stabilizer beams
- · N.1 sector on slewing
- · Mono-area pressure limit
- N. 2 step stabilizer beams
- · Proportional slewing control
- · Truck side independent

HB 51 🕸 Compact dimensions and reduced weight





Stabilizer control

HUMAN MACHINE INTERFACE







Available for the entire range till 28 tm. Highly user-friendly design, with buttons and LED lights.
Dedicated led lights to identify the positon of each stabilizer. New 3-digits display has been added to inform the operator about alarms and errors



INTELLIGENT DISPLAY 4.3"

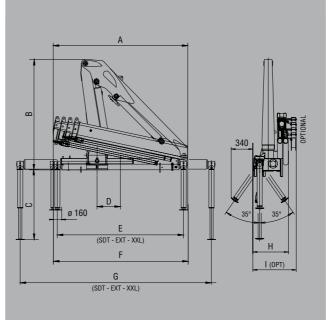


Up to 6 languages available.

Full color new display. Offers more information and data compared to the LED Panel. The graphic design and intuitive menu guide the operator and service technician to all the functionality information, statistics and performances.

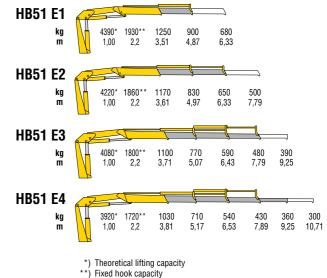
TECHNICAL INFORMATION HB 51

DIMENSIONS (MM)



	E1	E2	E3	E4
Α	2165	2165	2165	2165
В	1845	1845	1845	1845
С	1050	1050	1050	1050
D	380	380	380	380
E (STD - EXT)	1950	1950	1950	1950
E (XXL)	2010	2010	2010	2010
F	2170	2170	2170	2170
G (STD)	3040	3040	3040	3040
G (EXT)	4060	4060	4060	4060
G (XXL)	4780	4780	4780	4780
Н	560	560	560	560
I	685	685	685	685

LOAD DIAGRAMS



STANDARD FEATURES

Designed in accordance with: EN12999:2020 + EN13849 Designed class: HC1 - HD4

- Load limiting device (CE)
- Hexagonal section extensions
- Independent extension cylinders
- Flanged valves
- Assembly kit
- Oil tank
- Fixed stabilizer cylinders
- Dual controls (No with radio remote control)
- Light indicator for correct stabilizer stowing (CE)
- Mechanical rotation limitation (CE)
- A Class (Crane Control System)
- LED panel (Human Machine Interface)

TECHNICAL SPECIFICATIONS

		HB 51 E1	HB 51 E2	HB 51 E3	HB 51 E4
Lifting moment	tm	4,39	4,22	4,08	3,92
Max. vertical reach	m	7,82	9,23	10,65	12,06
Slewing angle	•	380	380	380	380
Slewing time	s/180°	15	15	15	15
Max. working heel	•	4	4	4	4
Working pressure	bar	265	265	265	265
Oil tank capacity	1	35	35	35	35
Max. oil flow	I/m	16	16	16	16
Standard crane weight (without stabilizers)		645	695	745	870

3



Tipping Solutions | Container Handling | Waste Handling | Cranes



Hyva is a leading provider of innovative and highly efficient transport solutions for commercial vehicles used in transport, construction, mining, materials handling and environmental service industries.

Founded in 1979 in the Netherlands, the company has a global presence with more than 30 wholly owned subsidiaries, extraordinary service coverage and 14 manufacturing facilities in Brazil, China, Europe and India.

For more information on Hyva, please visit www.hyva.com

or follow us on:



Hyva Holding B.V.

Antonie van Leeuwenhoekweg 37 2408 AK Alphen aan den Rijn The Netherlands Telephone: +31 (0)172 - 42 35 55 Telefax: +31 (0)172 - 42 08 80 info@hyva.com www.hyva.com



Quality and environmental certified

DEALER STAME

Data, descriptions, and illustrations pertain only and uniquely to models sold at the time of printing of this brochure. After the date of printing, this information is purely indicative and not binding upon HYVA. Future modifications are solely at the discretion of HYVA and are always in compliance with applicable and pertinent safety standards. To obtain updated data, descriptions, and illustrations, contact the manufacturer or your reseller. Cranes manufactured and/or marketed by HYVA. HYVA is not responsible for the special applications depicted. Crane applications and accessories described herein are only examples. Some applications and equipment shown may not be approved for use in CE countries or other areas. It is the installer's responsibility to ensure that the crane is applied correctly, and that its application, installation, and accessories maintain safety and comply with all local laws.